Busking Proposed Code of Practice Consultation

https://consultation.aberdeencity.gov.uk/customer/busking-proposed-code-of-conduct-consultation

This report was created on Monday 01 July 2024 at 02:39

The activity ran from 18/03/2024 to 30/06/2024

Responses to this survey: 222

1: What is your name?

Name

There were 192 responses to this part of the question.

2: What is your email address?

Email

There were 187 responses to this part of the question.

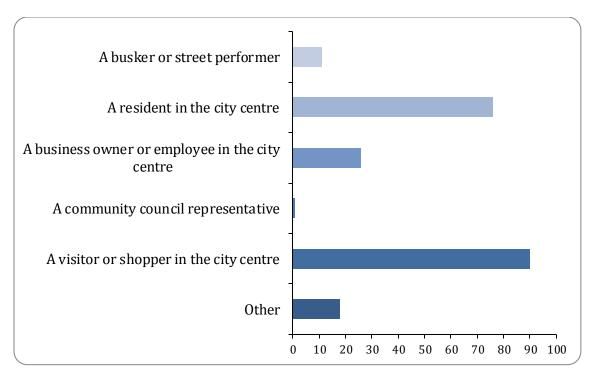
3: What is your organisation?

Organisation

There were 108 responses to this part of the question.

4: Please indicate which of the following best describes you: Type of Respondent

There were 222 responses to this part of the question.



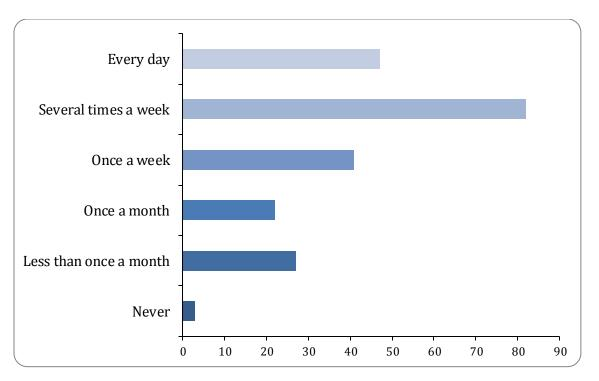
| Option | Total | Percent |
|---|-------|---------|
| A busker or street performer | 11 | 4.95% |
| A resident in the city centre | 76 | 34.23% |
| A business owner or employee in the city centre | 26 | 11.71% |
| A community council representative | 1 | 0.45% |
| A visitor or shopper in the city centre | 90 | 40.54% |
| Other | 18 | 8.11% |
| Not Answered | 0 | 0.00% |

5: How often do you encounter busking or street performances in the city

centre?

Number of Encounters

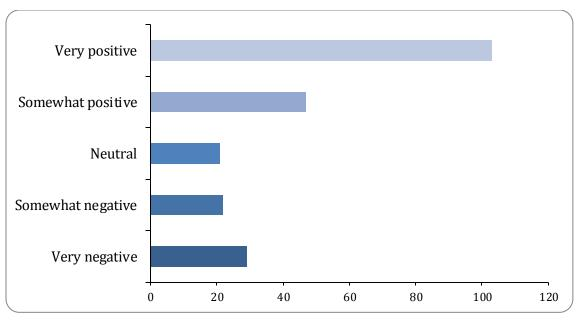
There were 222 responses to this part of the question.



| Option | Total | Percent |
|------------------------|-------|---------|
| Everyday | 47 | 21.17% |
| Several times a week | 82 | 36.94% |
| Once a week | 41 | 18.47% |
| Once a month | 22 | 9.91% |
| Less than once a month | 27 | 12.16% |
| Never | 3 | 1.35% |
| Not Answered | 0 | 0.00% |

6: How do you feel about busking or street performances in the city centre? Customer Feelings

There were 222 responses to this part of the question.

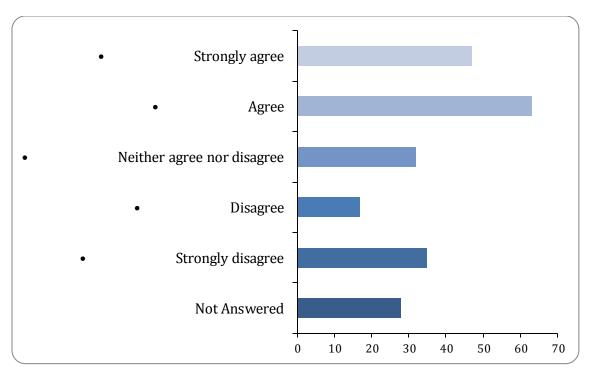


| Option | Total | Percent |
|-------------------|-------|---------|
| Very positive | 103 | 46.40% |
| Somewhat positive | 47 | 21.17% |
| Neutral | 21 | 9.46% |
| Somewhat negative | 22 | 9.91% |
| Very negative | 29 | 13.06% |
| Not Answered | 0 | 0.00% |

7: Do you agree or disagree with the following statements about the proposed Code of Practice? Please indicate your level of agreement:

Responses - The Code of Practice will help to create a harmonious and respectful busking environment

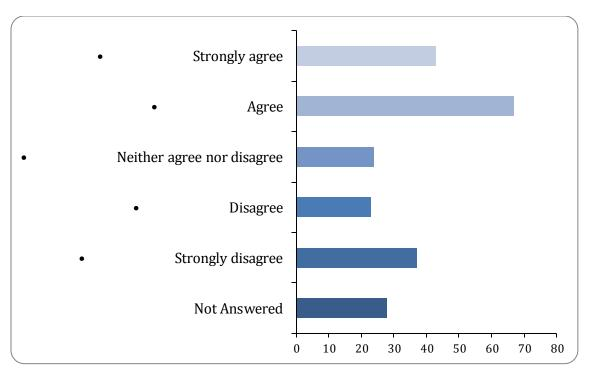
There were 194 responses to this part of the question.



| Option | Total | Percent |
|----------------------------|-------|---------|
| Strongly agree | 47 | 21.17% |
| • Agree | 63 | 28.38% |
| Neither agree nor disagree | 32 | 14.41% |
| Disagree | 17 | 7.66% |
| Strongly disagree | 35 | 15.77% |
| Not Answered | 28 | 12.61% |

Responses - The Code of Practice will protect the rights and interests of buskers, residents, businesses and visitors

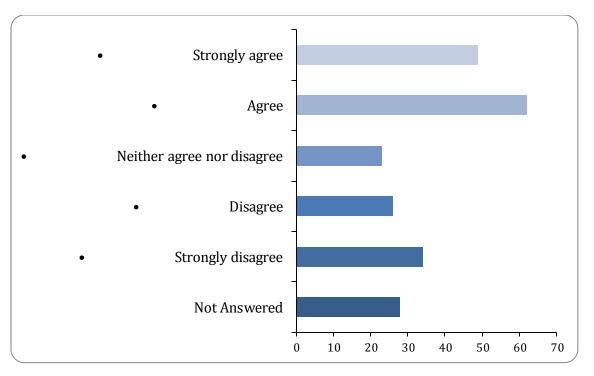
There were 194 responses to this part of the question.



| Option | Total | Percent |
|----------------------------|-------|---------|
| Strongly agree | 43 | 19.37% |
| • Agree | 67 | 30.18% |
| Neither agree nor disagree | 24 | 10.81% |
| Disagree | 23 | 10.36% |
| Strongly disagree | 37 | 16.67% |
| Not Answered | 28 | 12.61% |

Responses - The Code of Practice will provide clear and consistent guidelines for buskers and street performers

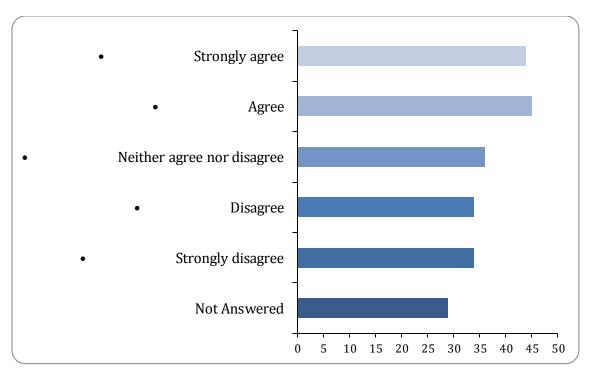
There were 194 responses to this part of the question.



| Option | Total | Percent |
|----------------------------|-------|---------|
| Strongly agree | 49 | 22.07% |
| Agree | 62 | 27.93% |
| Neither agree nor disagree | 23 | 10.36% |
| Disagree | 26 | 11.71% |
| Strongly disagree | 34 | 15.32% |
| Not Answered | 28 | 12.61% |

Responses - The Code of Practice will reduce the potential for conflicts or complaints arising from busking or street performances

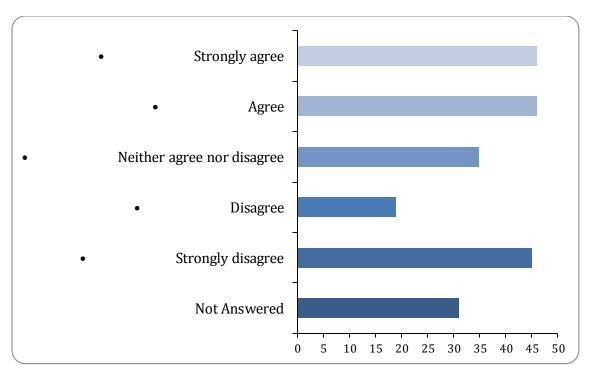
There were 193 responses to this part of the question.



| Option | Total | Percent |
|----------------------------|-------|---------|
| Strongly agree | 44 | 19.82% |
| • Agree | 45 | 20.27% |
| Neither agree nor disagree | 36 | 16.22% |
| Disagree | 34 | 15.32% |
| Strongly disagree | 34 | 15.32% |
| Not Answered | 29 | 13.06% |

Responses - The Code of Practice will enhance the cultural vibrancy and attractiveness of the city centre

There were 191 responses to this part of the question.



| Option | Total | Percent |
|----------------------------|-------|---------|
| Strongly agree | 46 | 20.72% |
| Agree | 46 | 20.72% |
| Neither agree nor disagree | 35 | 15.77% |
| Disagree | 19 | 8.56% |
| Strongly disagree | 45 | 20.27% |
| Not Answered | 31 | 13.96% |

8: Do you have any comments or suggestions on the specific aspects of the proposed Code of Practice, such as the suitable locations, times, noise levels, duration and content of performances?

Comments and Suggestions On Proposed Code of Practice

There were 176 responses to this part of the question.

9: Do you have any other comments or suggestions on the proposed Code of Practice for buskers in Aberdeen city centre?

Any Other Comments

There were 127 responses to this part of the question.